

2012 Annual Report to the School Community

Harcourt Valley Primary School School Number: 5404









Financial Performance and Position

Financial Performance – Operating Statement Summary for the year ending 31st December, 2012		Financial Position as at 31st December, 2012			
Revenue	2012 Actual	Funds Available	2012 Actual		
Departmental Grants	\$103,548	High Yield Investment Account	\$21,542		
Commonwealth Government Grants	\$4,056	Official Account	\$2,254		
State Government Grants	\$0	Other Bank Accounts (listed individually)			
Other	\$3,236	Victorian Teachers Mutual Bank	\$18,753		
Locally Raised Funds	\$69,328		\$		
Total Operating Revenue	\$180,168		\$		
· · ·			\$		
Expenditure			\$		
Salaries and Allowances	\$22,732		\$		
Bank Charges	\$0	Total Funds Available	\$42,549		
Consumables	\$13,256				
Books and Publications	\$1,304	Financial Commitments	2012 Actua		
Communication Costs	\$3,646	School Operating Reserve	\$27,015		
Furniture and Equipment	\$37,385	Assets or Equipment Replacement <12 months	\$		
Utilities	\$8,810	Capital – Building/Grounds including SMS <12	\$		
Property Services	\$32,789	months	\$		
Travel and Subsistence	\$0	Maintenance – Building/Grounds including	\$745		
Motor Vehicle Expenses	\$0	SMS <12 months	\$		
Administration	\$4,582	Beneficiary / Memorial Accounts	\$		
Health and Personal Development	\$980	Co-operative Bank Account	\$		
Professional Development	\$6,764	Revenue Receipted in Advance	\$3,695		
Entertainment and Hospitality	\$1,394	School based programs	\$2,754		
Trading and Fundraising	\$19,001	Region / Network / Cluster Funds	\$4,000		
Support / Service	\$0	Provision Accounts	\$		
Miscellaneous	\$24,010	Repayable to DEECD	\$		
Total Operating Expenditure	\$176,653	Other Recurrent Expenditure (Accounts Payable)	\$4,340		
		Assets or Equipment Replacement >12 months			
Net Operating Surplus/-Deficit	\$3,515	Capital - Building / Grounds including SMS >12	12 🚓		
Capital Expenditure	\$	months	Ф		
Please note that the above amounts do credit revenue or expenditure allocated	or spent by the	Maintenance - Building / Grounds including SMS >12 months	\$		
school through its Student Resource Pa	ıckage	Total Financial Commitments	\$42,549		

Financial performance and position commentary

The school continues to be in a much tighter financial position as it was last year. Fundraising played a significant part in making improvements around the school this year. A large part of the locally raised funds was parent payments for school camps and the netbook program for Grades 3-6. Some funds were also cashed up from the Student Resource Package.




Government School Performance Summary 2012

Harcourt Valley Primary School

The Government School Performance Summary provides an overview of how this school is performing and how it compares to all other Victorian government schools.

All schools work in partnership with their school community to improve outcomes for children and young people. Sharing this information with parents and the wider school community will foster engagement and collaboration to support further gains and positive learning experiences for all students.



The bottom of this page contains this school's profile.

Pages 2 and 3 provide a detailed breakdown of each of the result areas.

Page 4 provides advice on how to interpret the data.



School Profile

- Average level of parent satisfaction Average level of staff satisfaction with the school, as derived from the annual Parent Opinion survey. The score is reported on a scale of 1 to 7, where 7 is the highest possible score.
- with the school, as derived from the annual Staff Opinion survey. The score is reported on a scale of 1 to 5, where 5 is the highest possible score.

Data not available

- All Victorian government school teachers meet the registration requirements of the Victorian Institute of Teaching (www.vit.vic.edu.au).
- Overall socio-economic profile

low-mid

Based on the school's Student Family Occupation index which takes into account parents' occupations.

• Proportion of students with English as a second language

low-mid mid mid-hiah high

• 74 students (36 female, 38 male) were enrolled at this school in 2012.

For more information regarding this school, please visit www.vrga.vic.gov.au/sreg

5404 Version 2, March 2013 How this school compares to all Victorian government schools

Key:

Range of results for the middle 60% of Victorian government schools:

100

Result for this school:

Median of all Victorian government schools:

Student Learning

1. Teacher assessments from the Victorian Essential Learning Standards (VELS)

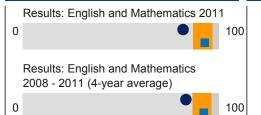
Percentage of students in Years Prep to 6 with a grade of C or above in:

- English and Mathematics
- All other subjects

The grades are the same as those used in your child's end of year report.

A 'C' rating means that a student is at the standard expected at the time of reporting.


Student Outcomes



Results: All other subjects 2011

Results: All other subjects 2008 - 2011 (4-year average) 0

School Comparison



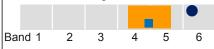
2. NAPLAN Year 3

Average score achieved on the NAPLAN Reading and Numeracy tests conducted in May each year.

Year 3 assessments are reported on a scale from Bands 1-6.

Bands represent different levels of achievement. For Year 3, the National Minimum Standard is at Band 2.

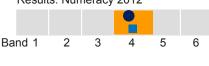
Results: Reading 2012



Results: Reading 2009 - 2012 (4-year average)

Band 1 2 3

Results: Numeracy 2012



Results: Numeracy 2009-2012 (4-year average)

Band 1 2 3 5 6 4

Lower

Lower



Similar



Higher

Lower

Similar

Higher





Lower

Similar

Higher

Lower





Similar Higher

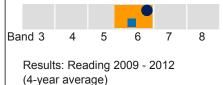
3. NAPLAN Year 5

Average score achieved on the NAPLAN Reading and Numeracy tests conducted in May each year.

Year 5 assessments are reported on a scale from Bands 3-8.

Bands represent different levels of achievement. For Year 5, the National Minimum Standard is at Band 4.

Results: Reading 2012



4

Band 3

Results: Numeracy 2012 Band 3 5 6 7

5

Results: Numeracy 2009-2012 (4-year average)

Band 3 5 7 8 4 6

Lower









Lower







Lower





Higher

Lower Similar



Similar



Harcourt Valley Primary School

How this school compares to all Victorian government schools

Key:

Range of results for the middle 60% of Victorian government schools:

Result for this school:

Median of all Victorian government schools:

Lower

Student Engagement and Wellbeing

4. Student attendance

Average attendance rate of all students in the school. Common reasons for nonattendance include illness and extended family holidays.

Student Outcomes



School Comparison









Higher


Average 2011 attendance rate by year level:

Prep	Yr1	Yr2	Yr3	Yr4	Yr5	Yr6
95%	88%	92%	97%	94%	93%	91%

5. Student attitudes to school

Derived from the Attitudes to School survey completed annually by Victorian government school students in Years 5 to 12. It includes questions about students' engagement in and enjoyment of school. The school's average score is reported here on a scale of 1 to 5, where 5 is the highest possible score.





Version 2, March 2013



How to read the Government School Performance Summary 2012

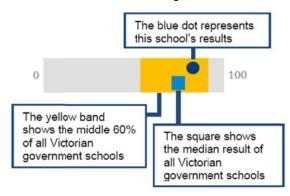
What are student outcomes?

Student outcomes show the achievements of students in this school in English, Mathematics and other subjects. They also show results in national literacy and numeracy tests and, for secondary colleges, the Victorian Certificate of Education (VCE) examinations. They provide important information about student attendance and engagement at school.

For secondary colleges, the Government School Performance Summary also provides information about how many students at this school go on to further studies or full-time work after leaving school.

You can see these results for the latest year, as well as the average of the last four years (where available).

The Government School Performance Summary also allows you to compare student outcomes for students at this school with the outcomes of students in all other Victorian government schools.



What is a School Comparison?

The *School comparison* is a way of comparing school performance that takes into account the different student intake characteristics of each school.

A *School comparison* takes into account the school's academic intake, the socio-economic background of students, the number of Indigenous students, the number of non-English speaking and refugee students, the number of students with a disability, and the size and location of the school.

The School comparison measures show that most schools are doing well and are achieving results that are 'similar' to what we would estimate given the background characteristics of their students.

Some schools are doing exceptionally well with the students they have, and have 'higher' performance.

Some schools have 'lower' performance after taking into account their students' characteristics – these schools will receive targeted support to ensure that there is improvement.



Looking at both the student outcomes and school comparisons provides important information about what a school is doing well and the areas that require further improvement.

More information on school comparison performance measures can be found at: www.education.vic.gov.au/aboutschool/schoolreports

What is the meaning of 'Data not available'?

For some schools, there are too few students to provide data. For other schools, there are no students at some levels, so school comparisons are not possible. Newly opened schools have only the latest year of data and no averages from previous years. The Department also recognises the unique circumstances of Specialist, Select Entry, English Language and Community Schools where school comparisons are not appropriate.

What is this school doing to improve?

All schools have a plan to improve outcomes for their students. The 'What our school is doing' statement provides a summary of this school's improvement plan.



Government School Performance Summary 2012 What our school is doing

Harcourt Valley Primary School

Harcourt Valley Primary School was established in 1994. The enrolment in 2012 is 73, with minor fluctuations throughout the year. Harcourt Valley is a member school of the Goldfields/Macedon Ranges network which is located in the rural sector of the North Western Victoria Region.

The main focus for improvement continues to be Literacy and Numeracy with the specific focus being on Comprehension, Spelling and Number. Professional Learning in these areas aims to build teacher skills, capacity and knowledge. Student and parent engagement is also be a major component of the year's improvement strategy. These are supported by a number of wellbeing programs and activities focussed on getting parents interested and involved in the school. There will also be a continuation of the program of teaching social skills. Programs to build engagement include staff/student mentoring, leadership program, peer support and buddies, attendance rewards program, house pastoral system and a whole school camping program. The Arts program is well resourced and includes an instrumental music program and a regular incursions program to enhance children's learning and experience in this area. Extra curricular activities include camping, sporting excursions, Arts incursions and a school choir. There is an extensive well managed netbook program in Grades 3-6. The school has 11 staff consisting of 1 Principal class, 6 teachers and 4 education support staff which equates to 7.7 full time staff.

Student Engagement Student Pathways Student Learning and Wellbeing and Transitions Student attendance data is similar to other Harcourt Valley Primary School has a very schools against adjusted measures, while successful transition program which Harcourt Valley Primary School is achieving Student Attitudes to School data is lower operates with its feeder pre school. It offers results which are similar to other schools than predicted given the student cohort a sequential range of activities for the given our cohort of students on adjusted children and their families. Meetings with school performance. Key improvement strategies are parents also provide opportunities to share with others and disseminate information. Key strategies for building continuous Continued monitoring of attendance levels Parent feedback shows that they are improvement in student learning include: and an associated rewards program for high satisfied with the program. levels of attendance There is a transition program with the local A targeted approach to literacy development secondary college. A program of special in comprehension, spelling and oral Implementation of the Student Engagement Year 6 activities and a graduation ceremony language, including dedicated intervention Policy and annual review of the Student in late Term 4 have become a feature and programs across the school Code of Conduct tradition in the transition to secondary education process and is looked forward to Building understanding of number concepts Continuation of successful programs such as by the students and professional learning to build teacher peer support, buddies, whole school capacity in this area camping program, Arts incursions, The school has a student tracking system to excursions, student leadership and monitor progress of all students every year. Implementation of a netbook program in mentoring and assemblies This is being augmented by the development Grades 3-6 and the use of other of the data wall. Teachers are conscious of technologies including interactive Continuation of Values Education, Social the importance of internal transitions. whiteboards. Skills and Cybersafety programs as well as the environmental and kitchen programs. Key improvement strategies to support this Literacy and Numeracy coordinators drive Build and develop the parent/ community professional learning and improvements in **Engl.sh and Mathematics** engagement strategy. Continued use of individual learning plans Student lead conferences at all year levels **Building our Learning Community program**

For more detailed information regarding our school please visit our website at

www.hvps.vic.edu.au